



We at M-Fusion believe that technology is not only meant for a select few, but also should be accessible and affordable to all people out there. We take every effort to make our solutions compatible for all our customers.

GOODS RETURN POLICY

Goods to return if any, will be taken back only within 2 months from the date of billing. Otherwise 10% restocking fee levied. Freight will be borne by the dealer.



PROUD PRODUCTS OFF: GOLDEN JUBILEE

Mfd. By:

FINE SWITCHGEARS

36, 39, 40, Industrial Area, Phagwara -144401 (Punjba) India

Contact No.: +91 1824-261841, 223457, 9814140257

Toll Free No.: 1800-180-4157
E-mail: sales@fineswitches.com
Website: www.fineswitches.com







RETROFITS

Switch on/off all your appliances and control fan speed remotely with NEXA smart switches. Avail all automation features in the M-Fusion Home app such as schedules, routines, timers, and scenes. Do all of this from any where in the world. Control all of them using voice with Google Assistant and Amazon Alexa.

Sensor Strip: This device has the technology to control appliances that have an IR based remote, create temperature & humidity based workflows and more. it's supported with 4/6/2+1 Switches.

Variants







IR **BLASTER**

Say goodbye to your remotes

IR Blaster Red is a universal portable remote which can act as a substitute for all IR remote controlled appliances. It is fitted with four IR blasters which can cover 360 degree radius. IR Blaster can be connected to any USB power outlet (mobile chargers) and can be operated easily via Wi-Fi. It can be placed anywhere in the room to control appliances.



TV AC Projector Media Streamer BLDC Fans AV Receiver Set top box Disk player Soundbars







16A PLUG

Be Smart. Save Energy

The heavy-duty plug can be used for connecting heavy duty home appliances to the M-Fusion smart home network. It contains power measurement circuit for dynamic power measurement, inbuilt surge protector and ceramic housing for electrical protection. It can safely operate 6A and 16A rated appliances.















SMART LIGHTING

Smart home lighting made brilliant





RGBW Solution 12 & 24V (20Meters)



Profile strip lighting 12V (upto 8Meters)



Dimmable Ceiling lights Bi Channel - 18W & 36W



CCT Panel Light 18W & 36W



Triac Dimmer (1 & 2 Channel) 500W load



FUSION

MODULAR TOUCH

Design your switchboard

Every switch board is unique at our homes, design your own switchboard configuration with our modular touch switch.

Touch switch is a smart device that enables you to turn on/off an appliance at one tap, whether it is manually or virtually. When the appliance is turned on, the device lights up blue in colour, therefore check the light of the device and know whether it is in use. It is a device that can be configured with an automation app and provide a smart look to your switches.

Retrofit design: All the variants of Touch Switch can replace two old mechanism switches each.

Robust design: Advanced firmware and rugged hardware design for long-lasting performance.


Built-in S-Wi-Fi: Equipped with secure Wi-Fi that ensures appliance control from any location

Voice Command: The automation app is compatible with all types of voice assistants such as Siri Bixby, Alexa, Google Assistant and more.

Running hours: Get the detailed running hours and control history of the device on your phone. **Modern structure**: The device's exterior and interior design was made to provide elegant and modernized ambience to the user.

Variants

4 TOUCH 2 TOUCH HD 25A FAN DIMMER LIGHT DIMMER IR BLASTER
CURTAIN CONTROLLER DOORBELL GAS SENSOR SMOKE SENSOR



GLASS TOUCH

Squared to perfection

Premium Glass Switches offer the perfect combination of Art and Technology. Through their distinctive looks and high quality materials they enhance the ambience of any environment that they serve. Their state of the art technology ensures an unparalleled experience through the set of smart features they present to their users.



Variants



6

6



METAL TOUCH

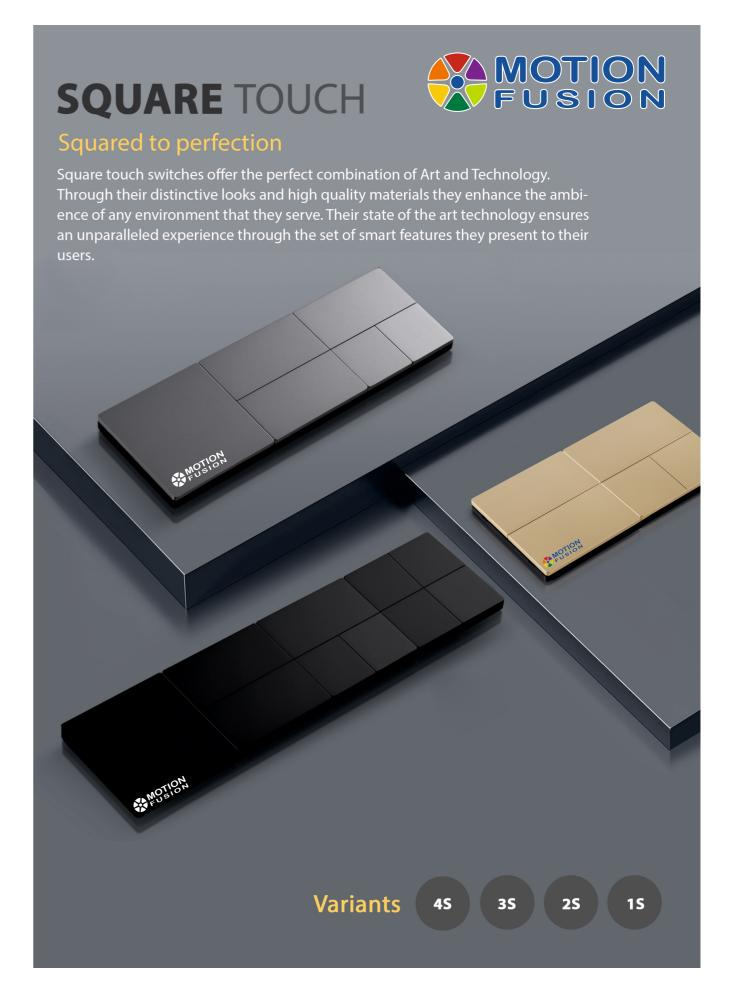
Squared to perfection

Premium Metal Switches offer the perfect combination of Art and Technology. Through their distinctive looks and high quality materials they enhance the ambience of any environment that they serve. Their state of the art technology ensures an unparalleled experience through the set of smart features they present to their users.



Variants





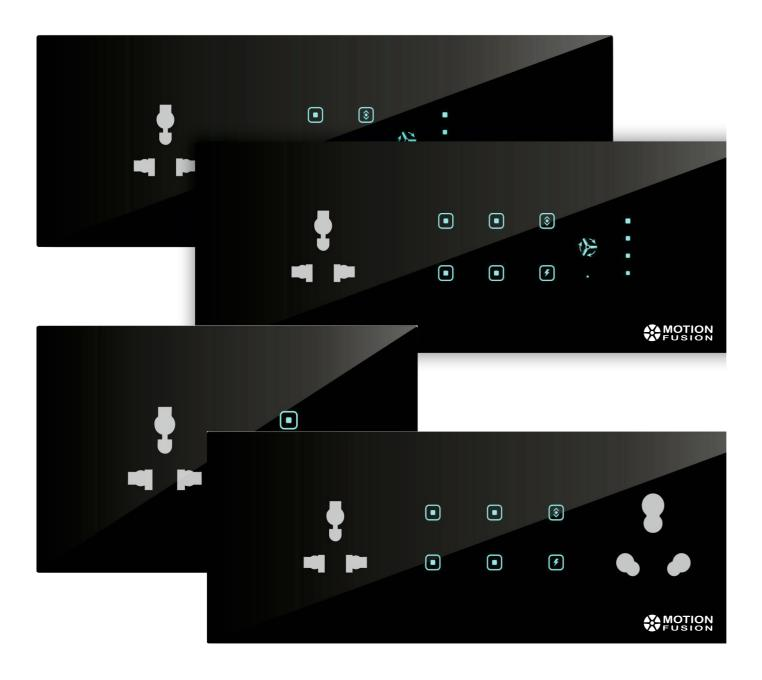
7





FULL GLASS TOUCH

They are elegant and waiting for your touch



Variants

A grand total of 43 different variants of full glass touch switch models with white and black colour options provisioning every aspect of customer requirement.



POWER MODULES

Control heavy load and track energy parameters

M-Fusion Power Modules are GSM/WiFi-based devices that can control attached load up-to 75Kw, measure power consumption and monitor multiple energy parameters in your plant. These devices can trigger workflows if they notice any accidental glitches in the power supply.

Built-in Energy Monitoring System provides an easy way to retrieve and analyze power quality events automatically. Unlike traditional energy management systems, M-Fusion IoT system extracts the real-time energy consumption insights from your plant and provides you with useful data points on your Dashboard.



Variants





9